
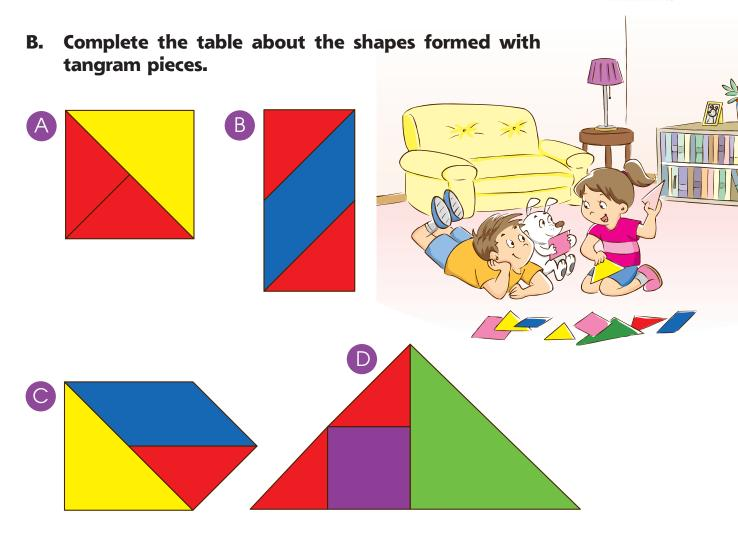
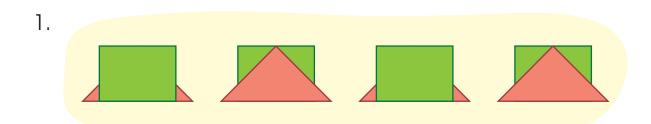
A. Count the shapes and complete what Amy says. Trace the lines to show how she puts the pieces together and colour the pieces as shown.



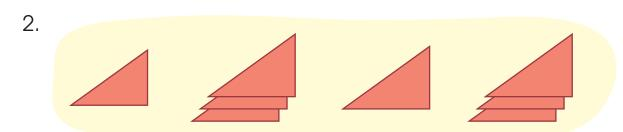


| | Number of Vertices | Shape |
|---|--------------------|-------|
| А | | |
| В | | |
| С | | |
| D | | |

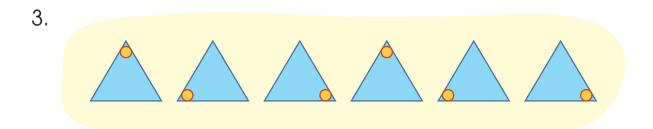
C. Circle the correct words to describe the patterns.




By changing: position / orientation / shape



By changing: number of shapes / position / shape



By changing: size / shape / orientation



By: sliding / rotating / flipping



Nicky has used 10 shapes to form a cat. Help her fill in the blanks. <u>ا</u>

